Company profile

BORSA ITALIANA

Toscana Aeroporti

Toscana Aeroporti S.p.A. is the new management company for Florence and Pisa airports. It was created on June, 1st 2015 through the merger of AdF Aeroporto di Firenze S.p.A. (the management company of the Florence Amerigo Vespucci airport) and SAT - Società Aeroporto T **Continue reading**

BOARD MEMBERS

EXECUTIVE	NON EXECUTIVE	INDEPENDENT		C.R.C. (1)	C.C. (2)	N.C. (3)
✔			**Marco Carrai** *Chairman*			
	✔		**Stefano Bottai** *Deputy Chairman*	✔	✔	✔
✔			**Roberto Naldi** *Chief Executive Officer*			
	✔		**Mariano Andres Mobilia Santi** *Director*			
		✔	**Antonella Mansi** *Director*			
		✔	**Patrizia Pacini** *Director*	✔		
		✔	**Giorgio De Lorenzi** *Director*			
		✔	**Elisabetta Fabri** *Director*		✔	✔
		✔	**Mirko Romoli Fenu** *Director*	✔		
	✔		**Gino Mannocci** *Director*		✔	✔
		✔	**Claudio Bianchi** *Director*			
	✔		**Saverio Panerai** *Director*			
	✔		**Ana Cristina Schirinian** *Director*			
		✔	**Nicoletta De Francesco** *Director*			
		✔	**Cristina Martelli** *Director*			

(1): Control and Risk Committee (2): Compensation Committee (3): Nomination Committee

Board members ownership

Saverio Panerai
2,403 stocks on 5/18/21

OTHER INFORMATION RELATING GOVERNANCE

Compensation

✔ Stock ✔ Mbo ✔ Incentivo

✔ **List based voting system (BoD / MB)**

Quorum for minority shareholders 1%

✔ Record Date

SHAREHOLDERS *

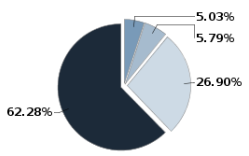

- Regione Toscana: **5.03%**
- SO.GIM. S.p.A.: **5.79%**
- Altri : **26.9%**
- Corporacion America Italia S.p.A.: **62.28%**

Source: COMPANY. Update: 5/18/21

COMPANY

TOSCANA AEROPORTI

Via del Termine n. 11
50127 FIRENZE

Tel.: 050 849 202
Fax: 050 849 623

go to website

Auditing company *
PricewaterhouseCoopers S.p.A.
www.pwc.com

Investor Relations*
Gabriele Paoli
@: gabriele.paoli@toscana-aeroporti.com
Tel.: 050 849 240
Fax: 050 916 076

ISIN	IT0000214293
Bloomberg	TYA:IM
Reuters	TYA.MI
Industry	INDUSTRIALS
Super sector	INDUSTRIAL GOODS AND SERVICES
Market Segment	MTA

KEY FIGURES *

€m	First-Half Results 30/06/21	First-Half Results 30/06/20	Var % '21 vs '20	Annual Results 31/12/20	Annual Results 31/12/19
Total Sales	20.25	23.53	-13.95%	60.99	130.24
Ebitda	-8.32	-5.40		-0.80	38.10
Ebitda margin	-41.08%	-22.93%		-1.31%	29.25%
Ebit	-15.15	-11.69		-14.65	23.25
Ebit Margin	-74.83%	-49.69%		-24.02%	17.85%
Ebt	-16.41	-12.29		-15.89	21.72
Ebt margin	-81.06%	-52.24%		-26.05%	16.68%
Net Result	-13.32	-8.90		-12.47	14.15
E-Margin	-65.78%	-37.82%		-20.45%	10.86%
	First-Half Results 30/06/21	**First-Half Results 30/06/20**	**Var % '21 vs '20**	**Annual Results 31/12/20**	**Annual Results 31/12/19**
Net Financial Debt / (Cash)	107.50	55.58	93.44%	77.33	33.08
Net Equity	94.44	110.48	-14.52%	106.77	119.52
Capital Employed	201.94	166.06	21.61%	184.10	152.59

Source: company data. The year-end closing is at December, 31. Values are expressed in Million Euro.

SHARE ANALYSIS

Source: Borsa Italiana

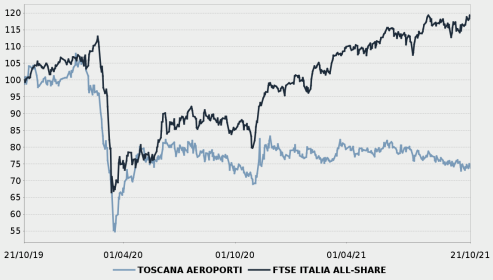

	Quantity	MARKET CAP (€m)
Shares outstand.	18,611,966	241.51
Ordinary	18,611,966	241.51
Nominal value (€)		--.--
	Last Divid.	**Detach Date**
Ordinary (€)	0.7	06/05/2019

Last price	**Ord**
20/10/2021	12.976
Price range (-2y)	**Ord**
MAX	18.691
MIN	9.502

Perform.	Ord	ITLMS	Relative perf.
-2Y	-25%	20%	-45%
-1Y	3%	37%	-34%
-3M	-2%	10%	-12%
-1M	1%	6%	-5%

TURNOVER AND VOLATILITY

Source: Borsa Italiana

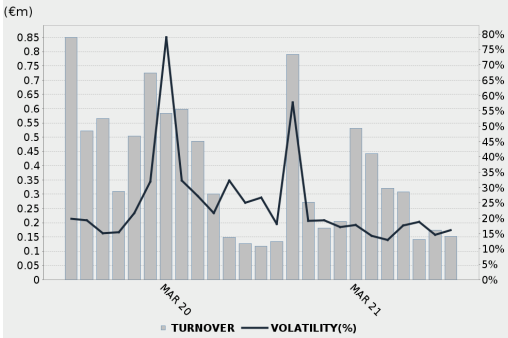

Turn over (€)	
Total	2,513,787
Daily average	12,203
Number of shares traded	
Total	184,841
Daily average	897
Number of trades	
Total	2,422
Daily average	12
Volatility	17%
Turnover velocity	1%

OTHER LISTED INTRUMENTS ON BIT MARKET

Source: Borsa Italiana

✔ IDEM STOCK FUTURES ✔ SECURITISED DERIVATIVES ✔ WARRANTS ✔ STOCK OPTIONS ✔ LISTED BONDS

* The above information has been provided and updated by the issuing company